## Y | bidet system for concealed installation

#### Finish: brushed gold (GLB)

The OMNIRES Y collection thrills with its simple line and an impeccable form which expresses the passion in pursuit for the ideal. The design has been inspired by and based on the shape of a circle. Its timeless and perfectly refined design, created in the spirit of minimalism, offers the maximum of interior design options.

Brushed gold is a noble finishing in an elegant shade, with a contemporary, satin surface. The product is coated using the advanced PVD technology.

Design: Janusz Langner, OMNIRES Studio

## Technologies



The mixer is equipped with the highest quality ceramic cartridge which ensures smooth and precise water flow control whilst guaranteeing long term product performance.



The mixer's body is made of high quality A-grade brass.

# Flow characteristics

- water flow at 3 bar: 8 l/min
- hot water supply: max. 90 °C
- working pressure 1-5 bar



The product is coated using the advanced PVD technology which guarantees the highest possible durability and facilitates cleaning.



# **OMNIRES**

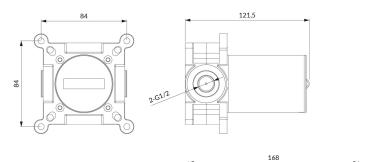
- bidet mixer for concealed installation
- built-in part for bidet mixer for concealed installation
- brass bidet hand shower (BIDETTA2-RGLB)
- stainless steel flexible shower hose, length: 125 cm
- after using the product, always shut off the water supply using the mixer or the inside stop cock. Leaving the bidet hand shower pressurized can lead to leakage or damage to the product.

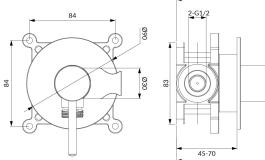
### Product care

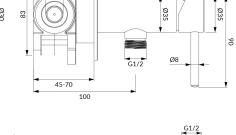
#### How to take care of bathroom and kitchen fittings?

You should clean your bathroom and kitchen fittings regularly, preferably after each use, so as to prevent the build-up of hard-toremove dirt. For daily maintenance of external surfaces, use a soft cloth (for example, a microfibre cloth) and a solution of water with a mild cleaning agent with a natural composition, then rinse the product thoroughly with clean water and wipe it dry. It is not recommended to use rough or abrasive materials and corrosive or bleaching substances to prevent damaging the surface of the product.

For more stubborn dirt, use a 10% citric acid solution with water. Apply this solution directly to the product or cover the product with a cloth soaked in the solution. After 10 minutes, rinse the product thoroughly with clean water and wipe it dry. If necessary, the process can be repeated.







4 4

